plans ahead by emapsite

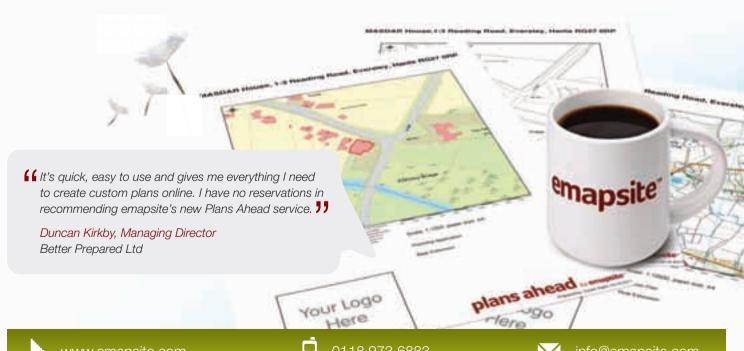
High quality custom plans, delivered instantly by emapsite





- **SIMPLE** online process
- **INSTANT** access and no plug-ins
- **FREE** to view OS MasterMap
- **LOWER** costs for plans
- **IDEAL** for busy professionals

- PDF plans from A4 to A0
- **COMPLIANT** maps for planning
- **SHARE** and collaborate on projects
- **EXPORT** to CAD
- **SUITABLE** for a wide range of tasks





0118 973 6883



info@emapsite.com


'Step-by-step' Guide

Before you start

From the home page, simply select the plans ahead tab and then search your location.

Step 1

Select your map base, aspect (landscape or portrait), and finally your preferred size from A4 to A0 to set up your plan



Step 3

Title your plan and add your own references, notes and logo if required. Print to PDF and download instantly.

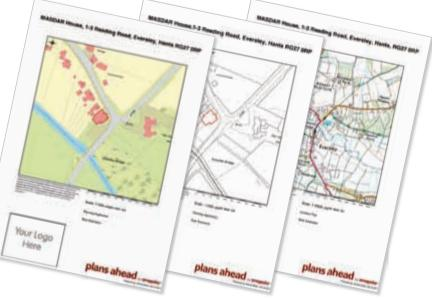


Step 2

Use the drawing tools menu to identify and mark up, annotate, add symbols and colour up your site. You can save your plan to call up at a later date to edit and reprint free of charge.













0118 973 6883



info@emapsite.com

